
Canon Lion : Pattern





Tools	Notation Key	
Scissors Paste, or woodwork glue		Scissors line Mountain fold
Stencil pen, or bodkin	 	Valley fold Glue spot
Ruler	A1, B1	Glue reverse side Parts No.

The Pattern are divided into three blocks:
 A (head), B (body), C (legs).
 Follow the instructions for each block to assemble your lion.

<Caution>

- Xeep scissors and glue away from small children.
- ※ Be careful not to cut your fingers when using scissors.


- Mammalia Carnivora Felidae
- Length (incl. tail): approx. 1.5 to 2.4m (approx. 4.92 to 7.87 feet)
 Weight: approx. 150 to 260kg (approx. 330.69 to 573.20 lbs)
- Habitat: Certain regions of Africa and India

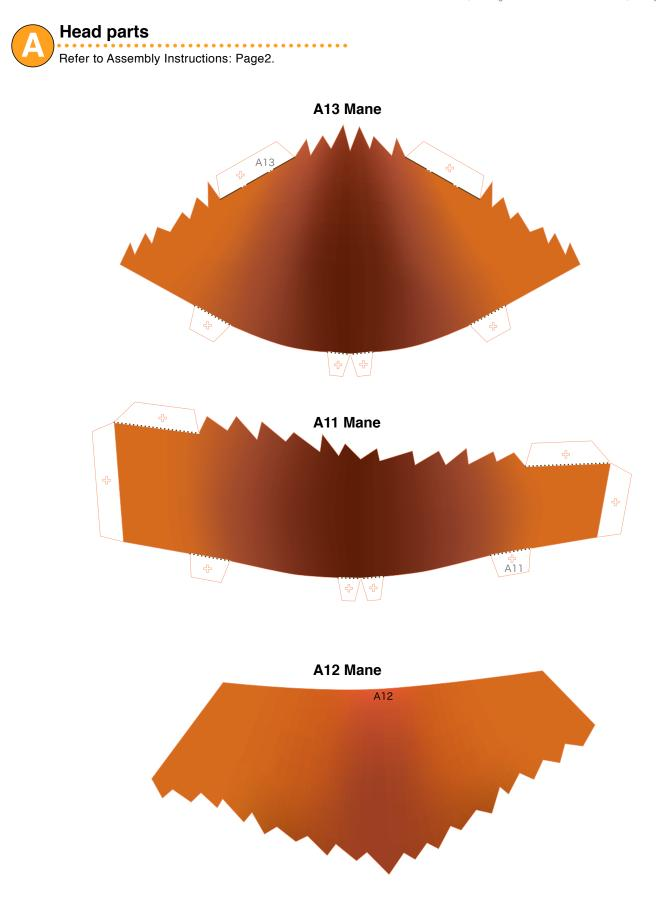
The lion is a large carnivore from the cat family. Its current habitat is limited to some areas of Africa and India, but there was a time when lions could be found all over Africa, Asia, and southern Europe. The lion's dignified appearance and demeanor, along with its ranking among the strongest animals in the world, make it known as the "king of beasts." Lions usually travel in groups known as "prides, " usually consisting of one or two males, three to six females and several children. They feed on many different things, their prey including everything from beetles and reptiles, to large herbivorous animals.



Catton: Lion: Pattern

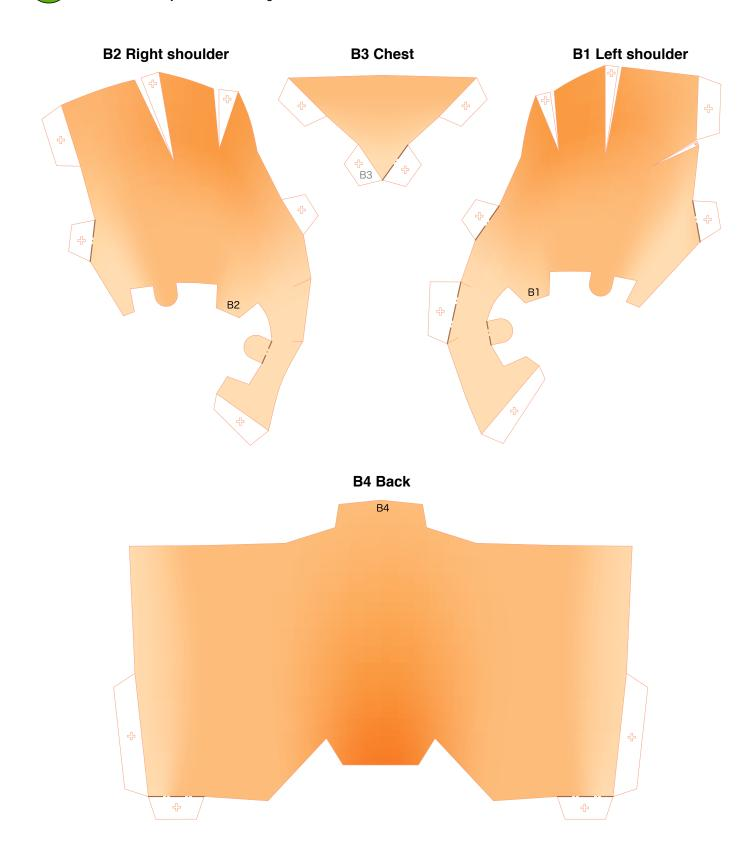
Page **2**



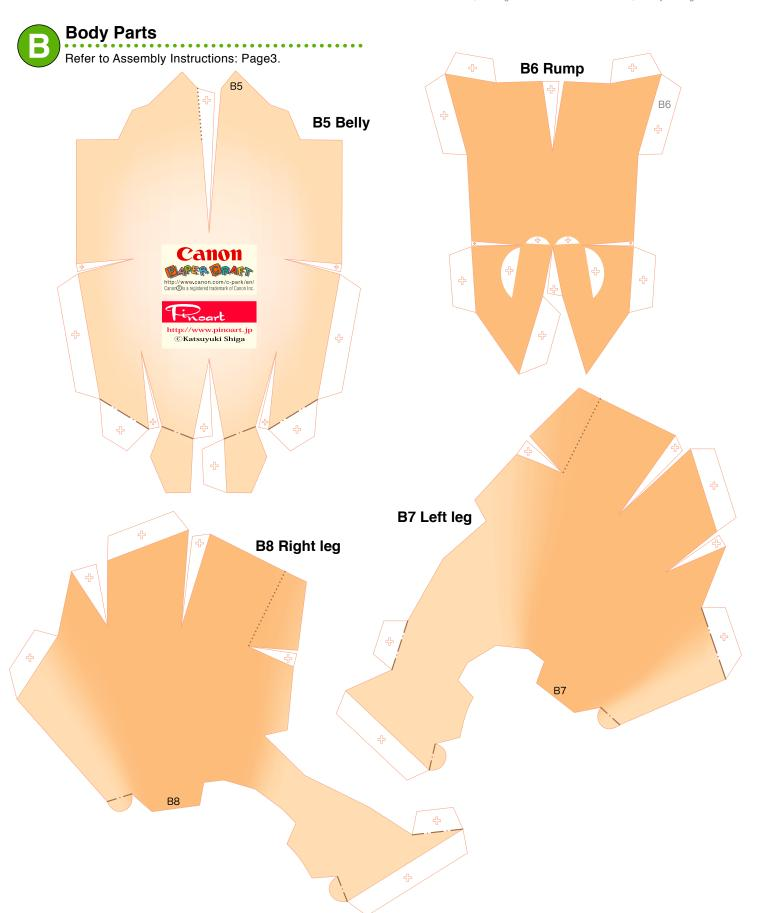


Catton : Pattern

Body Parts Refer to Assembly Instructions: Page3.



Catton Lion : Pattern



Page 5

