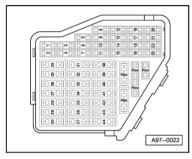
WI-XML Стр. 1 из 16

No. 1/1 Audi A4 Current Flow Diagram

Basic equipment

From model year 2000

Fuse box:



Fuse colours:

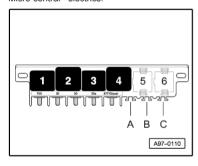
30 A - green 25 A - white 20 A - yellow 15 A - blue

10 A - red

From fuse number 23 upwards the fuses in the fuse box are designated as

223 etc. in the Current Flow Diagram.

Micro-central electrics:



Position of relays:

1 - Horn relay

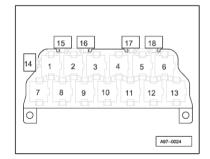
- X contact relief relay

3

- Automatic intermittent wash/wipe relay

- Automatic intermittent wash/wipe relay

13-point relay carrier:

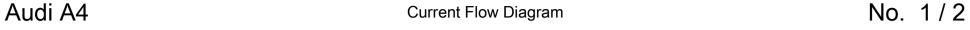


Position of relays:

7 - Heated rear window relay

Edition 07.99

WI-XML Стр. 2 из 16











ws = white sw = black ro = redrt = red

97–51497



Earth connections

3

12

32

81

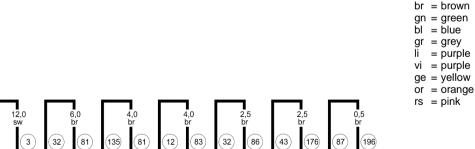
83

86

87

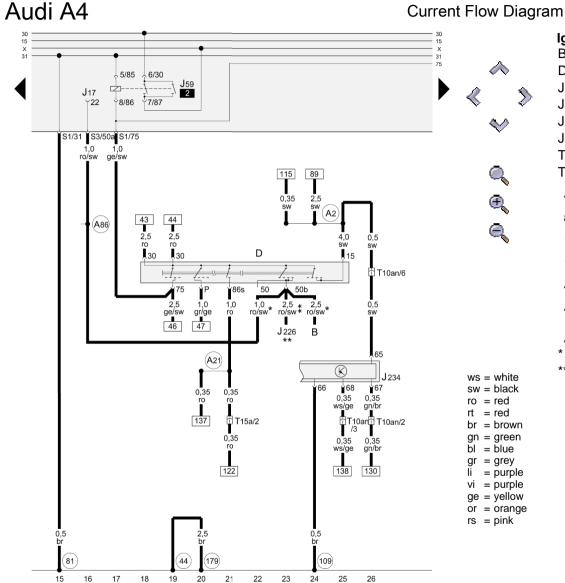
196

- Earth strap, engine support right, to longitudinal member right, front
- Earth point, in engine compartment, left
- Earth point, behind dash panel, left
- Earth point, lower part of right A-pillar 43
 - Earth connection -1-, in dash panel wiring harness
 - Earth connection -1-, in front right wiring harness
 - Earth connection -1-, in rear wiring harness
 - Earth connection -2-, in rear wiring harness
- Earth connection -2-, in dash panel wiring harness 135
- Earth connection, in right headlight wiring harness 176
 - Earth connection -3-, in rear wiring harness



(32)

WI-XML Стр. 3 из 16



97-51498

Ignition/starter switch, X contact relief relay

B - Starter

J59

44

81

179

D - Ignition/starter switch

J17 - Fuel pump relay

X contact relief relay

J226 - Starter inhibitor and reversing light relay

J234 - Airbag control unit

T10an - 10-pin connector, yellow, right connector point, A pillar

T15a - 15-pin connector, black, right connector point, A pillar

Earth point, lower part of left A-pillar

- Earth connection -1-, in dash panel wiring harness

- Earth connection, in airbag wiring harness

- Earth connection, in left headlight wiring harness

- Positive (+) connection (15), in dash panel wiring harness

A2 - Positive (+) connection (86s), in dash panel wiring A21

harness

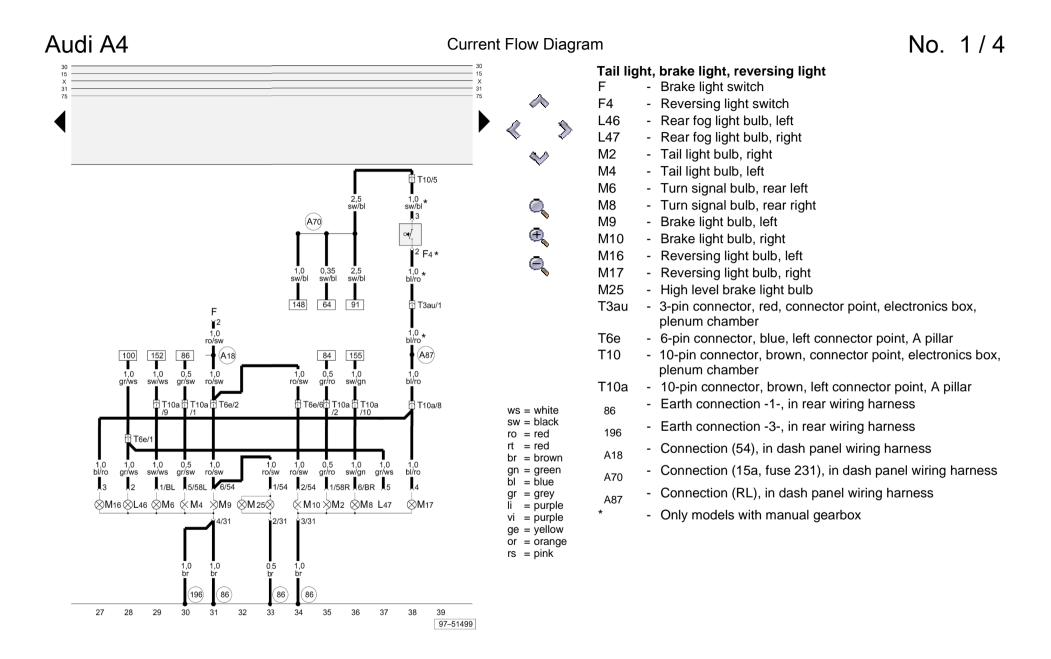
- Connection (50a), in dash panel wiring harness

- Only models with manual gearbox

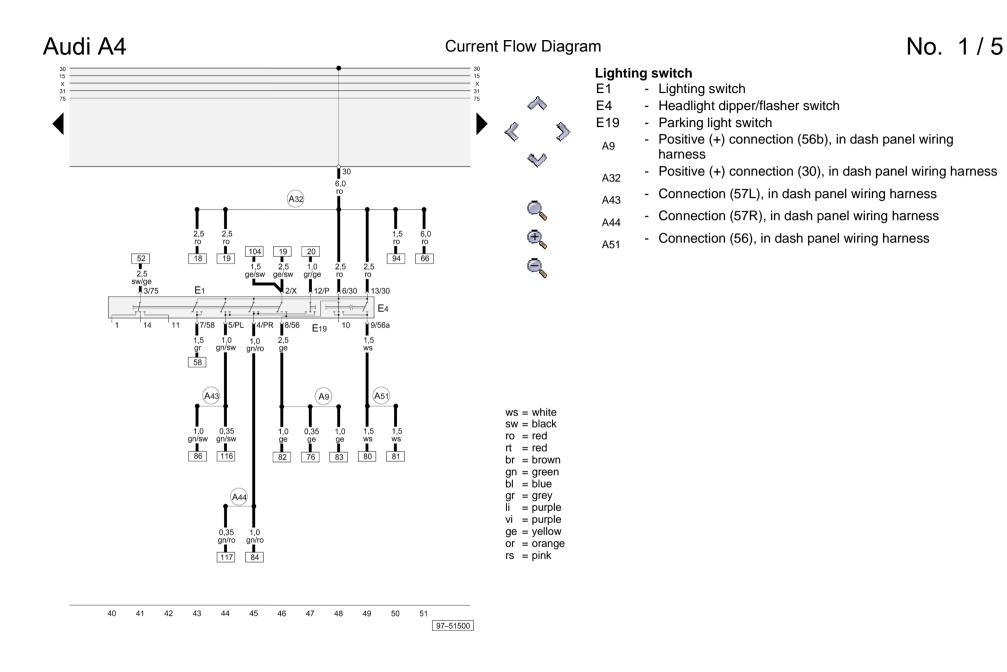
- Only models with automatic gearbox

No. 1/3

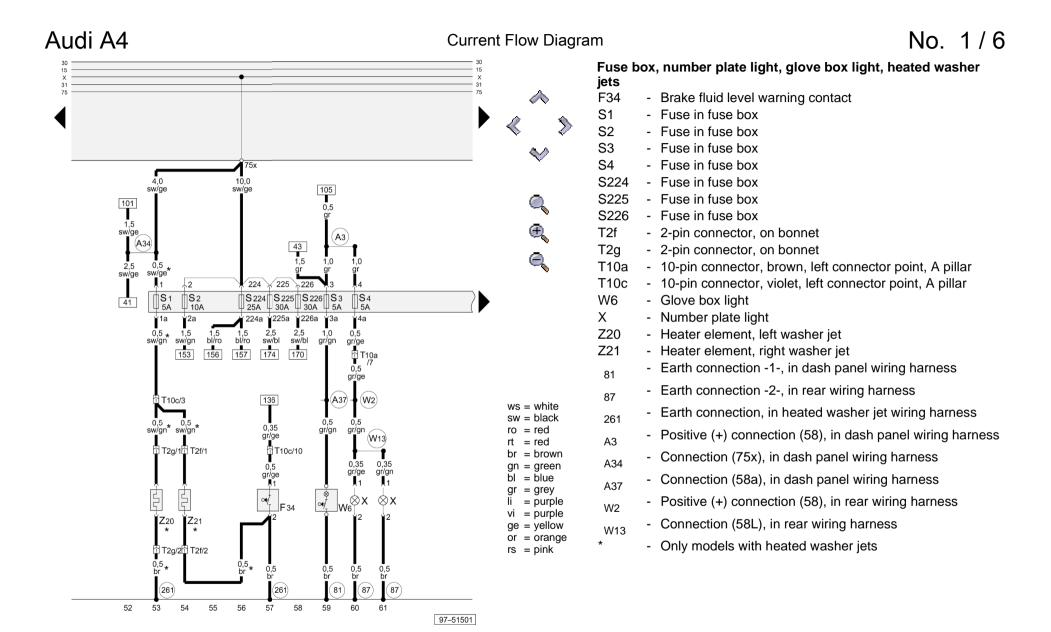
WI-XML Стр. 4 из 16



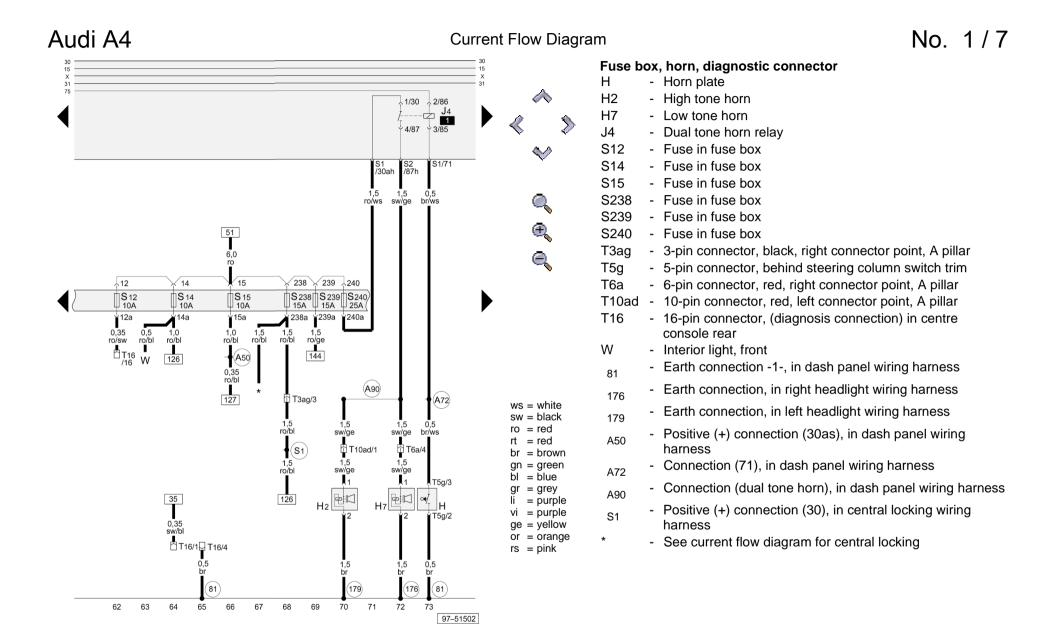
WI-XML Стр. 5 из 16



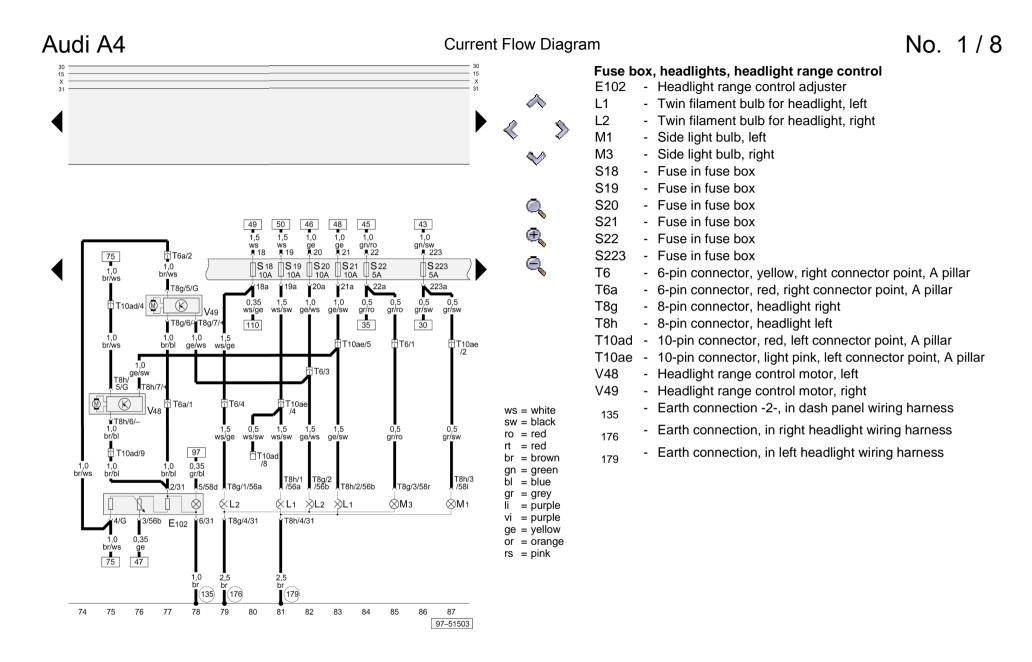
WI-XML Стр. 6 из 16



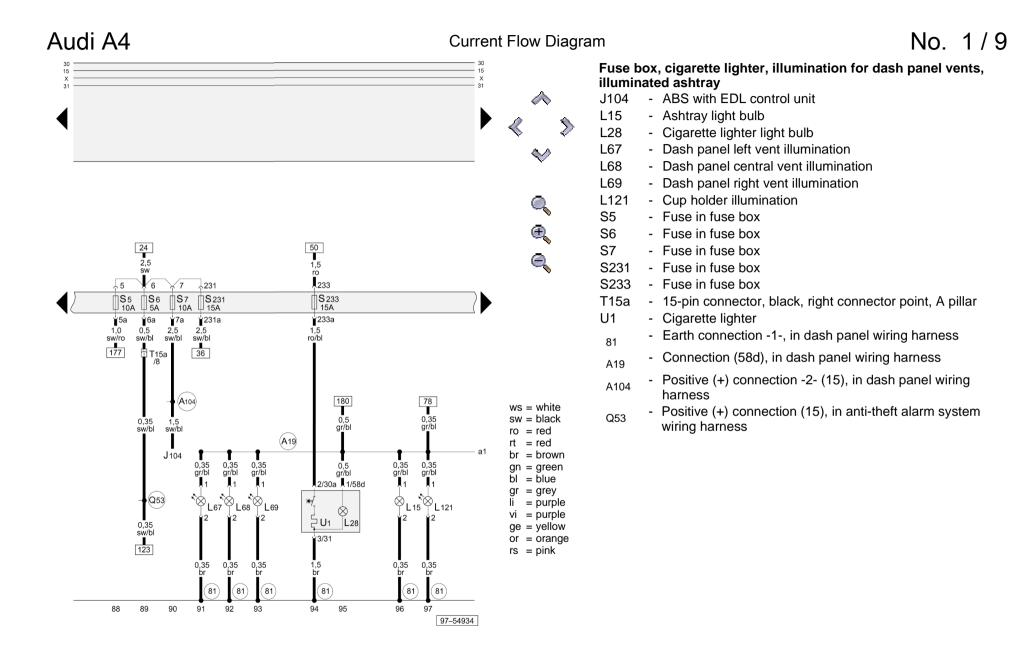
WI-XML Стр. 7 из 16



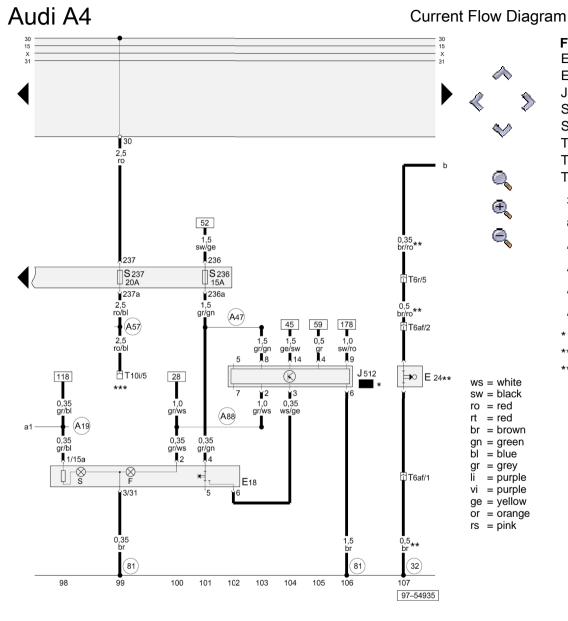
WI-XML Стр. 8 из 16



WI-XML Стр. 9 из 16



WI-XML Стр. 10 из 16



Fuse box, rear fog light switch, belt switch on driver's side

Rear fog light switch E18

Belt switch, driver's side E24

J512 Fog lights/rear fog light control unit

S236 - Fuse in fuse box

S237 - Fuse in fuse box

32

81

A19

A47

A57

A88

T6r - 6-pin connector, white, left connector point, A pillar

6-pin connector, red, under driver's seat T6af

- 10-pin connector, black, in centre console T10i

Earth point, behind dash panel, left

- Earth connection -1-, in dash panel wiring harness

Connection (58d), in dash panel wiring harness

Connection (55), in dash panel wiring harness

Connection (30a), in dash panel wiring harness

- Connection (NSL (rear fog light)), in dash panel wiring harness

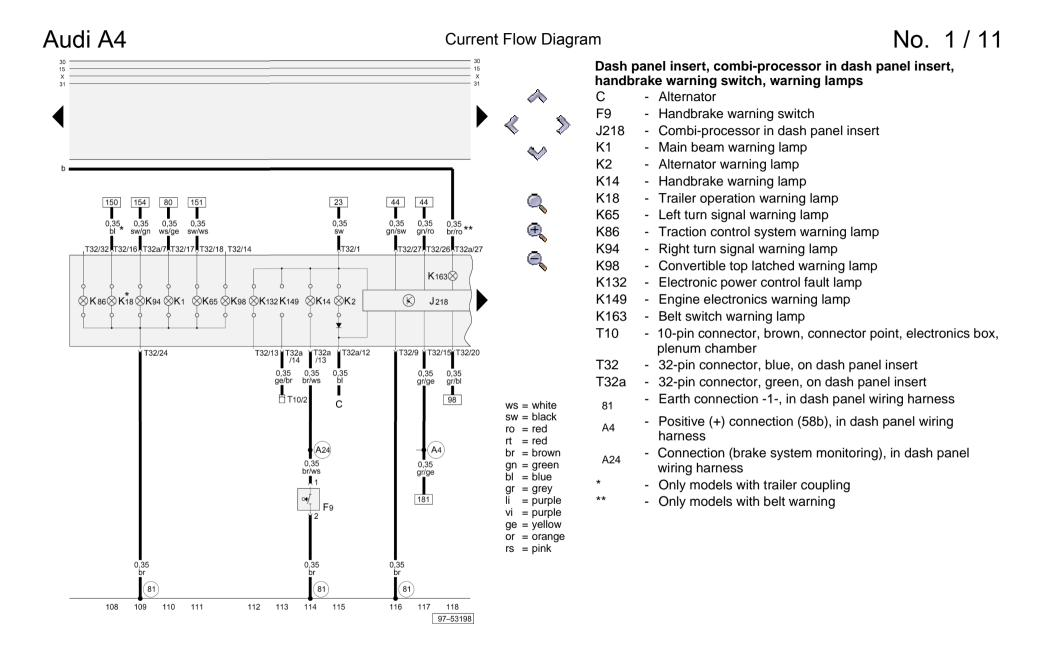
Behind glove box

** Only models with belt warning

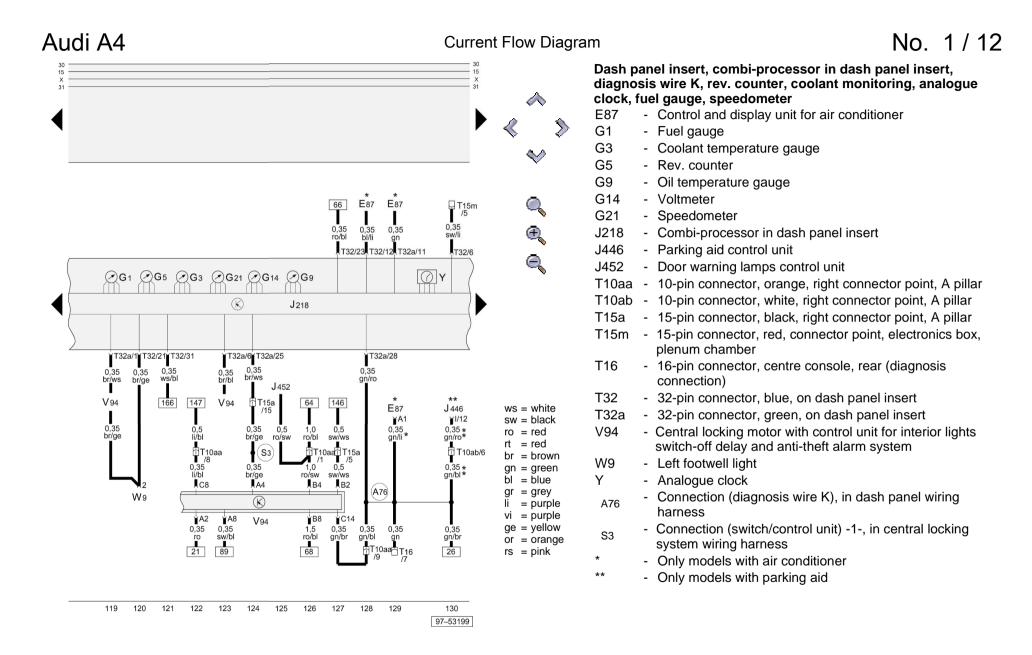
Without radio, terminal 30a

No. 1/10

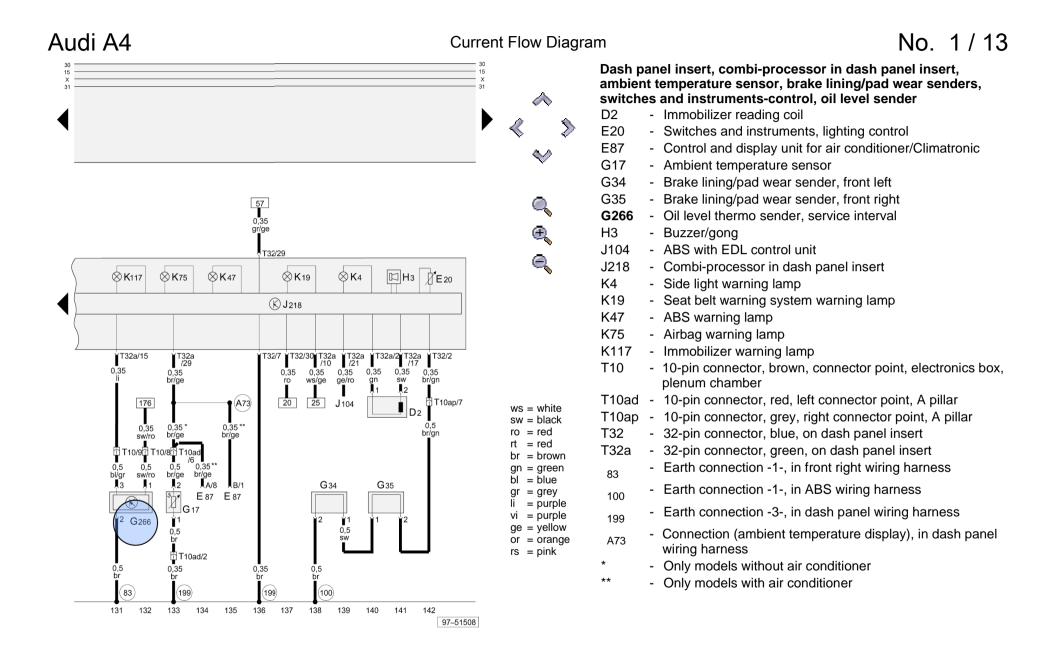
WI-XML Стр. 11 из 16



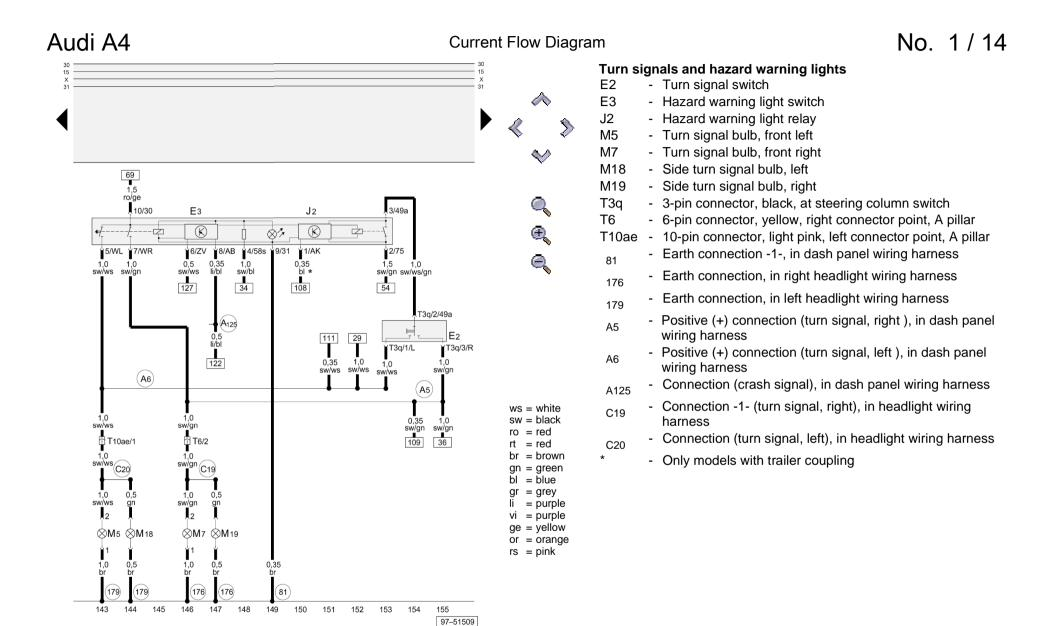
WI-XML Стр. 12 из 16



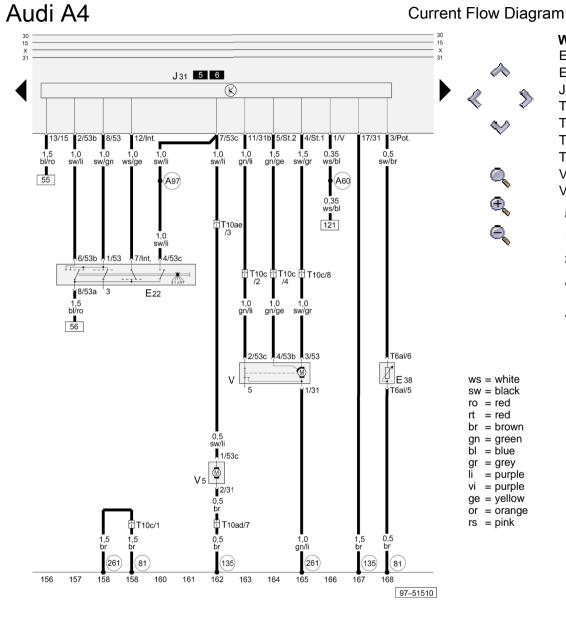
WI-XML Стр. 13 из 16



WI-XML Стр. 14 из 16



WI-XML Стр. 15 из 16



No. 1/15

Windscreen washer/wiper system

E22 - Intermittent wiper switch

E38 - Intermittent wiper control

J31

V5

81

135

261

- Automatic intermittent wash/wipe relay

T6al - 6-pin connector, black, at steering column switch

T10c - 10-pin connector, purple, left connector point, A pillar

T10ad - 10-pin connector, red, left connector point, A pillar

T10ae - 10-pin connector, light pink, left connector point, A pillar

V - Windscreen wiper motor

- Windscreen washer pump

- Earth connection -1-, in dash panel wiring harness

- Earth connection -2-, in dash panel wiring harness

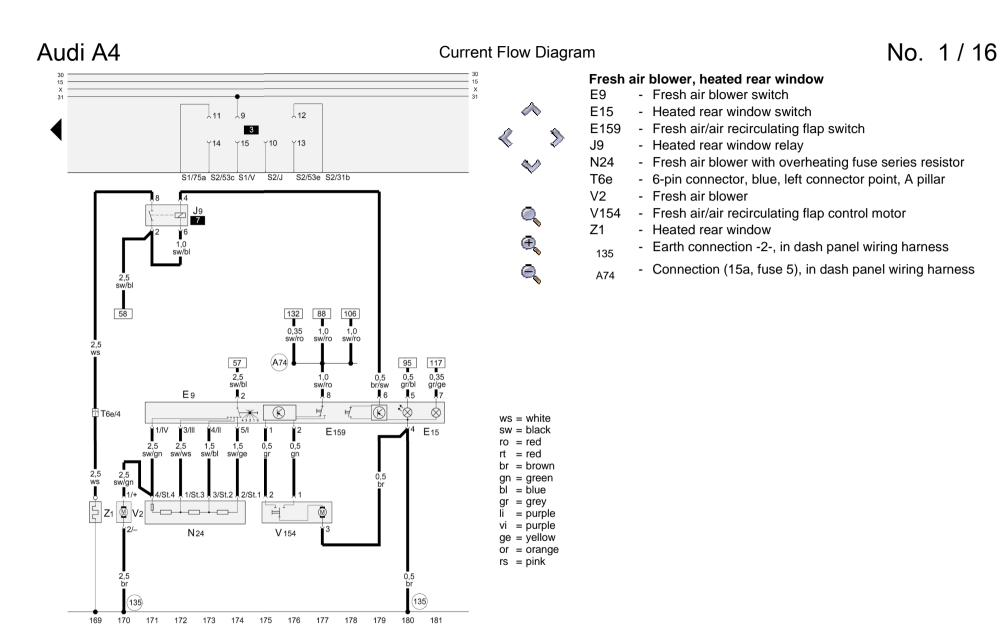
- Earth connection, in heated washer jet wiring harness

A60 - Connection (vehicle speed signal), in dash panel wiring

harness

A97 - Connection (53), in dash panel wiring harness

WI-XML Стр. 16 из 16



97-54936